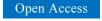


doi: http://dx.doi.org/10.3391/bir.2012.1.2.06

© 2012 The Author(s). Journal compilation © 2012 REABIC



Aquatic Invasions Records

First occurrence of the Ponto-Caspian amphipod *Echinogammarus trichiatus* (Martynov, 1932) (Crustacea: Gammaridae) in Belgium

Pieter Boets¹*, Koen Lock¹, David Tempelman², Ton Van Haaren², Dirk Platvoet³ and Peter L.M. Goethals¹

- 1 Laboratory of Environmental Toxicology and Aquatic Ecology, Ghent University, J. Plateaustraat 22, B-9000 Ghent, Belgium
- 2 Grontmij team Ecology, P.O. 95125, 1090 HC Amsterdam, The Netherlands
- 3 NCB Naturalis, P.O. 9517, 2300 RA Leiden, The Netherlands

E-mail: pieter.boets@ugent.be (PB), koen_lock@hotmail.com (KL), David.Tempelman@grontmij.nl (DT), Ton.vanHaaren@grontmij.nl (TvH), d.platvoet@uva.nl (DP), peter.goethals@ugent.be (PG)

Received: 9 February 2012 / Accepted: 6 March 2012 / Published online: 20 March 2012

Abstract

The Ponto-Caspian amphipod species *Echinogammarus trichiatus* (Martynov, 1932) was found in Belgium for the first time in June 2009 at two different locations in an artificial lake bordered by two large canals. Adults as well as juveniles were found in small numbers and occurred together with several other Ponto-Caspian species such as *Dikerogammarus villosus* (Sowinsky, 1894) and *Dreissena polymorpha* (Pallas, 1771). An identification key to the genus *Echinogammarus* of inland waters in Western Europe is provided. This first record of yet another new amphipod invader in Belgium demonstrates the continuous introduction of alien species into West European waters.

Key words: alien species, Amphipoda, artificial lake, distribution, Flanders

Introduction

The opening of the Rhine-Main-Danube canal, eased the colonization of species endemic to the Ponto-Caspian region into Eastern and Western Europe (Bij de Vaate et al. 2002; Messiaen et al. 2010). Among these, crustaceans and mollusks are particularly successful due to their intrinsic characteristics, such as a short generation time, rapid growth with early sexual maturity, high fecundity and their euryhaline and omnivorous characteristics (Devin and Beisel Grabowski et al. 2007; Boets et al. 2011a, b). Several of these alien species are widespread and represent an important share of the macroinvertebrate community in many rivers across Europe (e.g. Bernauer and Jansen 2006; Žganec et al. 2009; Labat et al. 2011). Some macroinvertebrate species, like Dikerogammarus villosus (Sowinsky, 1894) and Chelicorophium curvispinum (G.O. Sars, 1895), are very successful (Boets et al. 2010a; Messiaen et al. 2010). Currently, at least 22 alien macrocrustaceans are present and have established populations in fresh and brackish waters in Belgium (Wouters 2002; Josens et al. 2005; Boets et al. 2009; Boets et al. 2010b; Messiaen et al. 2010; Soors et al. 2010). Many of these species originate from the Ponto-Caspian area and have been recorded for the first time in Belgium during the last 10 to 15 years (Wouters 2002; Messiaen et al. 2010). Here, we report on the first observation of another Ponto-Caspian amphipod species, *Echinogammarus trichiatus* (Martynov, 1932), previously also known as *Chaetogammarus tenellus major* Cărăuşu, 1943.

Materials and methods

Echinogammarus trichiatus was sampled for the first time in June 2009 in an artificial lake in the East of Flanders (Belgium) at two different locations (51°14'05"N, 05°10'23"E and 51°13' 30"N, 05°10'01"E) (Figure 1). The samples were taken by the Flemish Environment Agency (VMM), which has been monitoring the water quality in Flanders (Belgium) for more than 20 years. Consequently, a large macroinvertebrate

^{*}Corresponding author

Figure 1. Map of Belgium with indication of the two sampling locations (black circles), where *Echinogammarus trichiatus* was found.

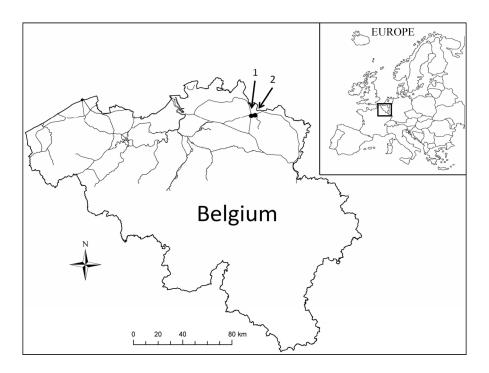




Figure 2. Artificial lake in Mol (Belgium) where *Echinogammarus trichiatus* was sampled (Photograph by Flemish Environment Agency, VMM).

collection with more than 10,000 samples scattered over 2,500 sampling locations is available and stored at the Royal Belgian Institute for Natural Sciences (KBIN). Because the samples of the VMM were only identified to the level needed to calculate the Multimetric Macroinvertebrate Index for Flanders (Gabriels et al. 2010), *E. trichiatus* remained unnoticed

September 2011. The species until discovered when investigating over 3,000 samples containing Crustacea in the scope of an ongoing PhD research related to the impact and spread of alien macroinvertebrates in Flanders (Belgium). Both samples were taken by hand net (mesh size: 300 µm, diameter: 20×30 cm) as described by Gabriels et al. (2010). With the hand net, a stretch of approximately 10-20 m was sampled during five to ten minutes. Sampling effort was proportionally distributed over all accessible aquatic habitats. This included the substrate (stones, sand or mud), macrophytes (floating, submerged, emerged), immersed roots of overhanging trees and all other natural or artificial substrates, floating or submerged in the water. Standard physicalchemical parameters (dissolved oxygen, pH, conductivity) were measured in the field by means of hand electrodes at the date of biological sampling. The standard length (distance from base of the rostral tip to the end of the last abdominal segment) of all individuals of E. trichiatus was measured in the laboratory by means of a stereomicroscope (SZX10, Olympus) and the software package CellSens dimension (version 1.4). Individuals that measured under 10mm were classified as juveniles.





Figure 3. Picture of *Echinogammarus berilloni* found in the river Lesse in Belgium, **A)** adult specimen and **B)** head (Photographs by P. Boets).

Results

Both sampling locations, where *E. trichiatus* was found, are situated in an artificial lake, which resulted from water intrusion into an old sand pit, where excavation took place in previous decades (Figure 2). The pond is situated close to the Bocholt-Herentals canal and is connected with the Dessel-Kwaadmechelen canal. The first sampling location had a Multimetric Macroinvertebrate Index (MMIF) of 0.7 (good water quality) and the second a MMIF of 0.85 (high water quality) (VMM 2011). Chemical parameters measured were: conductivity 342 and 346 μ S/cm, pH 8.9 and 8.4 and dissolved oxygen 13.4 and 10.4 mg O₂/l for the first and second sampling location, respectively.

One adult and five juveniles were found in the first sample and four adults and one juvenile in the second sample. The size ranged from 5.7 mm to 9.6 mm for juveniles and from 11.9 mm to

16.7 mm for adults. This is comparable with that indicated by Cărăuşu et al. (1955), who report sizes between 12.0 and 15.5 mm for adult males and between 10.0 and 13.0 mm for adult females. All other alien species, originating from the Ponto-Caspian region, encountered in the samples were: Chelicorophium curvispinum (G.O. Sars, 1895), Dikerogammarus villosus (Sowinsky, 1894), Limnomysis benedeni Czerniavsky, 1882, Jaera istri Veuille, 1979, Dreissena polymorpha (Pallas, 1771) and Hypania invalida (Grube, 1860).

In Western Europe, the genus Echinogammarus is now represented by three species in inland fresh and slightly brackish waters: E. trichiatus, E. ischnus (Stebbing, 1899) and E. berilloni (Catta, 1878). To date, E. ischnus has not yet been found in Belgium. The genus Echinogammarus can be distinguished from the genus Gammarus by uropod III, which is of "uniramustype" with reduced, squamose, endopode (inner ramus) (Eggers and Martens 2001). In some Gammarus species, the endopode may measure 20-25% of the outer ramus (variiramus-type), but the endopode is never reduced to a squamose process. The eyes of all three species are reniform and situated at the anterior part of the head. Identification was based on Martynov (1932), Cărăuşu et al. (1955) and Eggers and Martens (2001).

Key to the *Echinogammarus species* found in Western Europe based on Martynov (1932), Cărăuşu et al. (1955) and Eggers and Martens (2001):

- - Metasome and urosome segments are not covered with numerous tufts of long setae 2.

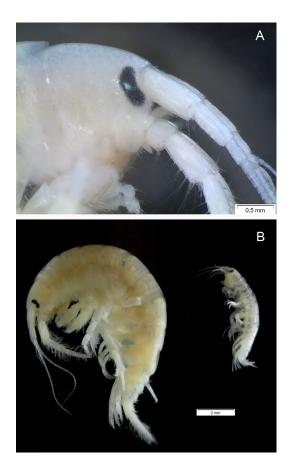
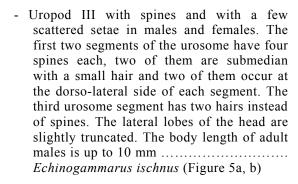


Figure 4. Picture of *Echinogammarus trichiatus* found in the artificial lake in Belgium, **A**) head and **B**) adult (left) and juvenile (right) (Photographs by **A**) D. Tempelman and T. Van Haaren and **B**) P. Boets).



Discussion

Echinogammarus trichiatus is native in the Black Sea and Azov Sea and the Danube River basin, where its original distribution was limited to the Danube Delta as well as the Romanian and




Figure 5. Picture of *Echinogammarus ischnus* from the River Ijssel in the Netherlands, **A)** adult specimen and **B)** head (Photographs by D. Tempelman and T. Van Haaren).

Bulgarian part of the River Danube (Cărăușu et al. 1955; Russev 1979). The species was recorded for the first time outside its native range in Germany in 1996 in the Bavarian section of the River Danube (Weinzierl et al. 1997). Two years later, the species was found 120 km downstream (Tittizer et al. 2000). Since then, the species started to expand to the Rivers Rhine in 2000 (Podraza et al. 2001), Main in 2002 (Bernerth and Stein 2003) and subsequently several other navigable waterways in Central and North-East Germany (Eggers 2005; Hirt and Schödel 2005; Müller and Eggers 2006). According to Borza (2009), the distribution of this species cannot be explained by a gradual spread upstream in the River Danube, since it was not recorded earlier in the middle section of the river. It is suggested that the species was introduced via human-mediated transport. From

the Danube, the species has probably spread into the Main-Danube canal and afterwards into the Rhine (Hirt and Schödel 2005). Research on the hull fouling community of recreational boats in Germany indicated that *E. trichiatus* can survive outside the water for six days between mussel layers of *D. polymorpha* (Martens and Grabow 2008). This indicates that apart from dispersal via water, there is an increased risk of an unintended introduction into lakes by overland transport (Martens and Grabow 2008).

In its native area, the species prefers fresh or slightly brackish littoral lakes situated close to the sea. The niches are situated under rocks or on sandy substrate in water with a relatively strong current. The species is often sampled together with *D. polymorpha* and/or *E. ischnus* (Cărăuşu et al. 1955). In the invaded area, the species is also reported among reed (Müller and Eggers 2006), on a mixture of sand and gravel (Podraza et al. 2001), between pebbles (Hirt and Schödel 2005) and on artificial rip-raps as well as nearnatural gravel banks (Eggers 2005; Borza 2009).

Outside Germany, *E. trichiatus* is also found in the Netherlands in the Grensmaas, near Ohé, where the species was found in the profundal zone in October 2010 (Templeman 2011) and in the Gouwzee and Markermeer in reeds bordering the banks (Pers. comm. D. Platvoet). At the latter location, *E. trichiatus* occupies those niches that are avoided by *D. villosus* (Pers. comm. D. Platvoet). The species has been found at several other locations in The Netherlands in the rivers Maas, Waal, Lek and Rhine (Duijts 2011).

Before this study, in this genus, only E. berilloni was recorded in Belgium (Wouters 2002). The species was found for the first time in 1925 and is currently only rarely abundant (Messiaen et al. 2010). Echinogammarus ischnus has, to date, not been recorded in Belgium, although the species is already present in the Netherlands (van den Brink et al. 1993), France (Labat et al. 2011) and Germany (Eggers and Martens 2001). Therefore, it is expected that E. ischnus will soon be discovered in Belgium as well. A detailed distribution of E. ischnus and E. trichiatus in the Netherlands is yet to be determined since some samples containing Dikerogammarus haemobaphes (Eichwald, 1841) have been wrongly identified as Echinogammarus species (Pers. obs. D. Tempelman).

To date, no information is available on the possible impacts of *E. trichiatus* on the local biota (Gollasch and Nehring 2006). Our record denotes, too, that the species (*E. trichiatus*) can

coexist with its relatives already present, but future changes in their relative abundances cannot be excluded (Borza 2009). Competition between Gammarus tigrinus Sexton, 1939 and E. trichiatus is expected in the Gouwzee, where G. tigrinus is possibly excluded from reed covered banks, but still occurs in the bottom substrates (D. Platvoet, pers. obs.). Observations by Duijts (2011) indicate that at several locations in the Netherlands, E. trichiatus can be found on soft substrates where G. tigrinus was previously abundant. On rocky substrates, D. villosus is still the most abundant species on hard substrates or in mussel banks. Taking these field observations into consideration, it is important to closely monitor the invaded sites in order to detect possible impacts of this new invader.

Acknowledgements

We would like to thank the Flemish Environment Agency for the opportunity to study their samples. We would also like to thank Rose Sablon of the Royal Belgian Institute of Natural Sciences for the assistance during the study of the collection.

References

- Bernauer D, Jansen W (2006) Recent invasions of alien macroinvertebrates and loss of native species in the upper Rhine River, Germany. *Aquatic Invasions* 1: 55-71, http://dx.doi.org/10.3391/ai.2006.1.2.2
- Bernerth H, Stein S (2003) Eine weitere gebietsfremde Flohkrebs-Art dringt in hessische Flüsse vor. *Natur und Museum* 133: 331-337
- Bij de Vaate A, Jazdzewski K, Ketelaars HAM, Gollasch S, Van der Velde G (2002) Geographical patterns in range extension of Ponto-Caspian macroinvertebrate species in Europe. Canadian Journal of Fisheries and Aquatic Sciences 59: 1159-1174, http://dx.doi.org/10.1139/f02-098
- Boets P, Cammaerts R, Plu D, Goethals PLM (2009) Occurrence of the invasive crayfish *Procambarus clarkii* (Girard,1852) in Belgium (Crustacea: Cambaridae). *Belgian Journal of Zoology* 139: 173-176
- Boets P, Lock K, Messiaen M, Goethals PLM (2010a) Combining data driven methods and lab studies to analyse the ecology of *Dikerogammarus villosus*. *Ecological Informatics* 5: 133-139, http://dx.doi.org/10.1016/j.ecoinf.2009.12.005
- Boets P, Lock K, Goethals PLM (2010b) First occurence of Synurella ambulans (Müller, 1846) (Amphipoda: Crangonictidae) in Belgium. Belgian Journal of Zoology 140: 242-243
- Boets P, Lock K, Goethals PLM (2011a) Using long-term monitoring to investigate the changes in species composition in the harbour of Ghent (Belgium). *Hydrobiologia* 663: 155-166, http://dx.doi.org/10.1007/s10750-010-0567-2
- Boets P, Lock K, Goethals PLM (2011b) Alterations in the gammarid (Amphipoda) fauna in brackish polder waters of Flanders (Belgium). *Journal of Crustacean Biology* 31: 270-277, http://dx.doi.org/10.1651/10-3357.1

- Borza P (2009) First record of the Ponto-Caspian amphipod Echinogammarus trichiatus (Martynov, 1932) (=Chaetogammarus trichiatus) (Crustacea: Amphipoda) for the Middle-Danube (Slovakia and Hungary). Aquatic Invasions 4: 693-696, http://dx.doi.org/10.3391/ai.2009.4.4.17
- Cărăuşu S, Dobreanu E, Manolache C (1955) Amphipoda forme salmastre și de apă dulce. Fauna Republicii Populare Romîne, *Crustacea* 4: 1-407
- Devin S, Beisel J-N (2007) Biological and ecological characteristics of invasive species: a gammarid study. *Biological Invasions* 9: 13-24, http://dx.doi.org/10.1007/s105 30-006-9001-0
- Duijts O (2011) Veranderingen in de vlokreeften samenstelling van de Nederlandse rivieren. *Macrofaunanieuwsmail* 99: 2-3
- Eggers TO, Martens A (2001) A key to the freshwater Amphipoda (Crustacea) of Germany. *Lauterbornia* 42: 1-68
- Eggers TO (2005) First record of *Echinogammarus trichiatus* (Martynov, 1932) in the branch-canal Salzgitter, Germany (Crustacea: Amphipoda). *Lauterbornia* 55: 117-120
- Gabriels W, Lock K, De Pauw N, Goethals PLM (2010) Multimetric Macroinvertebrate Index Flanders (MMIF) for biological assessment of rivers and lakes in Flanders (Belgium). *Limnologica* 40: 199-207, http://dx.doi.org/ 10.1016/j.limno.2009.10.001
- Gollasch S, Nehring S (2006) National checklist for aquatic alien species in Germany. *Aquatic Invasions* 1: 245-269, http://dx.doi.org/10.3391/ai.2006.1.4.8
- Grabowski M, Bacela K, Konopacka A (2007) How to be an invasive gammarid comparison of life history traits. Hydrobiologia 590: 75-84, http://dx.doi.org/10.1007/s10750-007-0759-6
- Hirt E, Schödel H (2005) Record of *Echinogammarus trichiatus* (Crustacea: Amphipoda) in the river Regnitz near Bamberg, Germany. *Lauterbornia* 55: 121-123
- Josens G, Bij de Vaate A, Usseglio-Polatera P, Cammaerts R, Cherot F, Grisez F, Verboonen P, Vanden Bossche JP (2005) Native and exotic Amphipoda and other Peracarida in the River Meuse: new assemblages emerge from a fast changing fauna. *Hydrobiologia* 542: 203-220, http://dx.doi.org/10.1007/ s10750-004-8930-9
- Labat F, Piscart C, Fontan B (2011) First records, pathways and distributions of four new Ponto-Caspian amphipods in France. *Limnologica* 41: 290-295, http://dx.doi.org/10.1016/j.limno.2010.12.004
- Martens A, Grabow K (2008) Risk of spreading of nonindigenous Amphipoda due to overland transport of recreation boats. *Lauterbornia* 62: 41-44

- Martynov AB (1932) A contribution to the knowledge of the fresh-water fauna of the Black Sea coast of Caucasus. I. Amphipoda, Travaux de l'Institut Zoologique de l'Académie des Sciences de l'URSS 1: 73-98
- Messiaen M, Lock K, Gabriels W, Vercauteren T, Wouters K, Boets P, Goethals PLM (2010) Alien macrocrustaceans in freshwater ecosystems in the eastern part of Flanders (Belgium). *Belgian Journal of Zoology* 140: 30-39
- Müller R, Eggers TO (2006) First record of *Echinogammarus trichiatus* (Martynov, 1932) for Brandenburg and Berlin, Germany (Crustacea: Amphipoda). *Lauterbornia* 58: 123-126
- Podraza P, Ehlert T, Roos P (2001) First report of Echinogammarus trichiatus (Crustacea: Amphipoda) in the river Rhine (Germany). Lauterbornia 41: 129-133
- Russev B (1979) Gegenwärtige Kenntnisse über die Artenzusammensetzung des Zoobenthos der Donau. XIX Jubilaumstagung der Internationalen Arbeitsgemeinschaft Donauforschung. *Limnologische Berichte*: 306-309
- Soors J, Faasse M, Stevens M, Verbessem I, De Regge N, Van den Bergh E (2010) New crustacean invaders in the Schelde estuary (Belgium). *Belgian Journal of Zoology* 140: 3-10
- Tempelman D (2011) Waterlichamen: Bovenmaas, Grensmaas, Zandmaas, Bedijkte Maas, Beneden Maas, Bergse Maas. BM11.16. In opdracht van: Waterdienst van Rijkswaterstaat. Grontmij rapport-nummer: 303675. Amsterdam, 27 pp
- Tittizer T, Schöll F, Baning M, Haybach A, Schleuter M (2000) Aquatische Neozoen im Makrozoobenthos der Binnenwasserstrassen Deutschlands. *Lauterbornia* 39: 1-72
- van den Brink FW, Paffer BG, Oosterbroek FM, Van der Velde G (1993) Immigration of *Echinogammarus ischnus* (Stebbing, 1906) (Crustacea, Amphipoda) into the Netherlands via the lower Rhine. *Bulletin Zoolgisch Museum Universiteit Amsterdam* 13: 167-170
- VMM (2011) Flemish Environment Agency. http://www.vmm. be/water/cijfers-en-databanken (Accessed 4 December 2011)
- Weinzierl A, Seitz G, Thannermann R (1997) Echinogammarus trichiatus (Amphipoda) and Atyaephyra desmaresti (Decapoda) in the Bavarian Danube. Lauterbornia 31: 31-32
- Wouters K (2002) On the distribution of alien non-marine and estuarine macro-crustaceans in Belgium. *Bulletin van het Koninklijk Belgisch Instituut voor Natuurwetenschappen* 72: 119-129
- Žganec K, Gottstein S, Hudina S (2009) Ponto-Caspian amphipods in Croatian large rivers. *Aquatic Invasions* 4: 327-335, http://dx.doi.org/10.3391/ai.2009.4.2.4